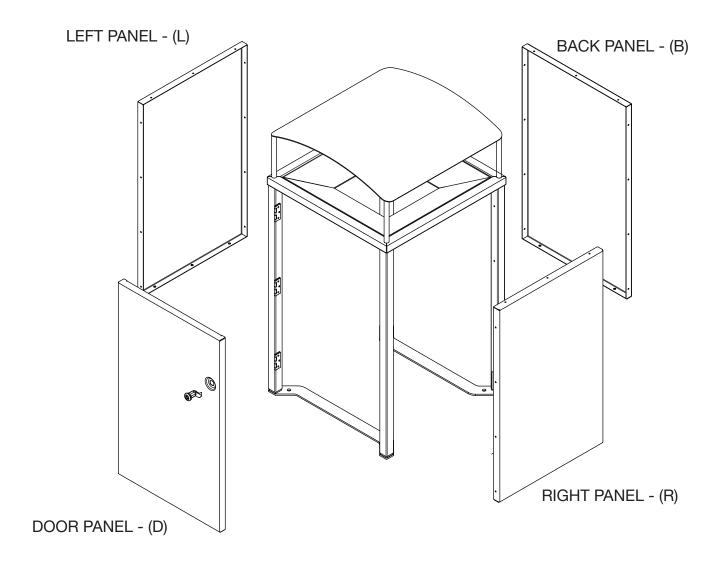
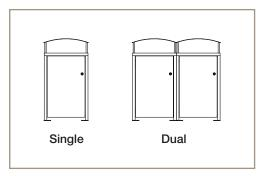
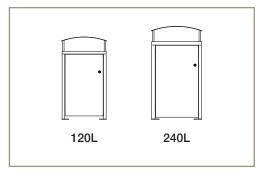
WBE-F Panel Template

Use this template to create your own art for products:

- 1) Frame Bin Enclosure 120L, with panels (WBE-F120-PAN)
- 2) Frame Bin Enclosure 240L, with panels (WBE-F240-PAN)











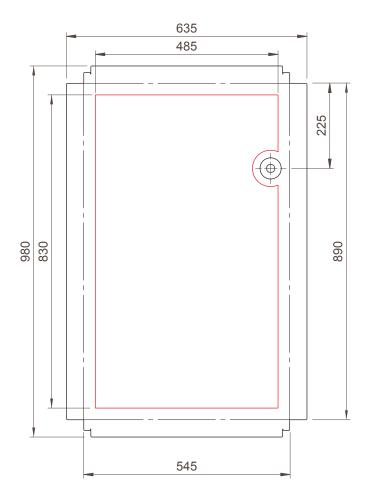
120L door and back panel

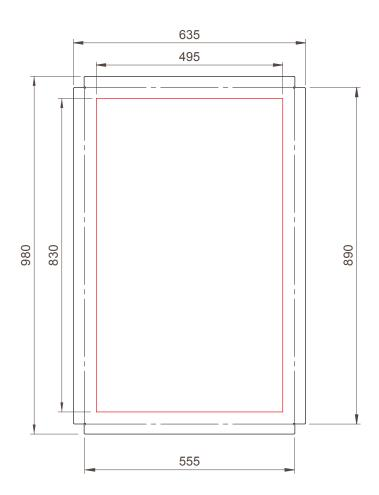
Applies to Frame Bin Enclosure 120L, with panels (WBE-F120-PAN)

Scale 1:10 @A4

If you intend to create panels with laser cut patterns, the design needs to be kept within the red bounding box. Files must be dxf, eps or ai.

Sublimated or vinyl-wrap images should refer to the dashed lines with additional 10mm of bleed. Images must be minimum 300dpi.





DOOR PANEL - (D)

BACK PANEL - (B)



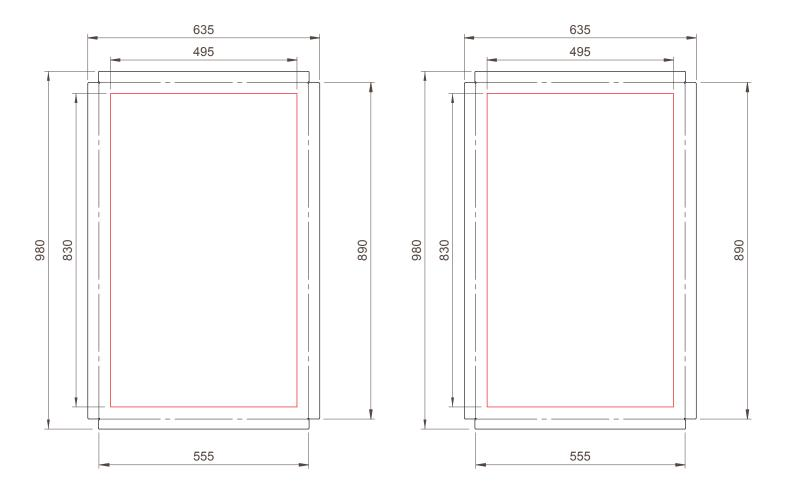
120L left and right panel

Applies to Frame Bin Enclosure 120L, with panels (WBE-F120-PAN)

Scale 1:10 @A4

If you intend to create panels with laser cut patterns, the design needs to be kept within the red bounding box. Files must be dxf, eps or ai.

Sublimated or vinyl-wrap images should refer to the dashed lines with additional 10mm of bleed. Images must be minimum 300dpi.



LEFT PANEL - (L)

RIGHT PANEL - (R)



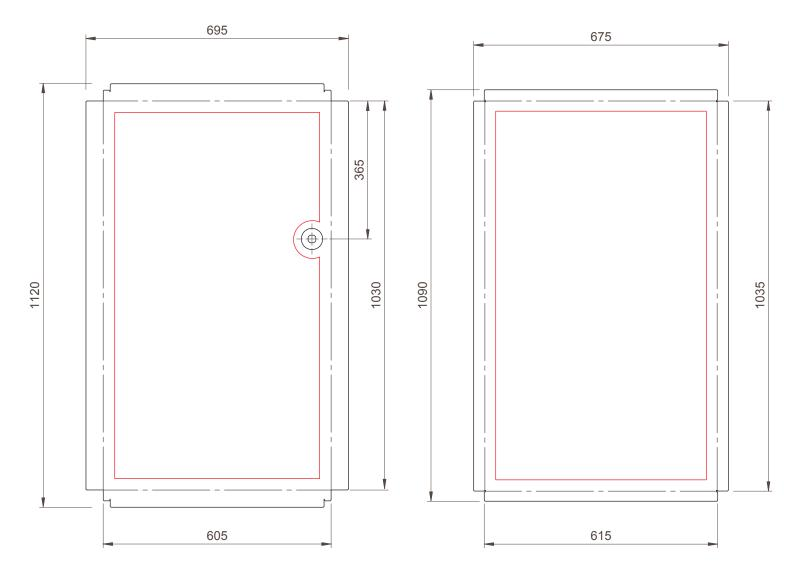
240L door and back panel

Applies to Frame Bin Enclosure 240L, with panels (WBE-F240-PAN)

Scale 1:10 @A4

If you intend to create panels with laser cut patterns, the design needs to be kept within the red bounding box. Files must be dxf, eps or ai.

Sublimated or vinyl-wrap images should refer to the dashed lines with additional 10mm of bleed. Images must be minimum 300dpi.



DOOR PANEL - (D)

BACK PANEL - (B)



Page 4 of 6

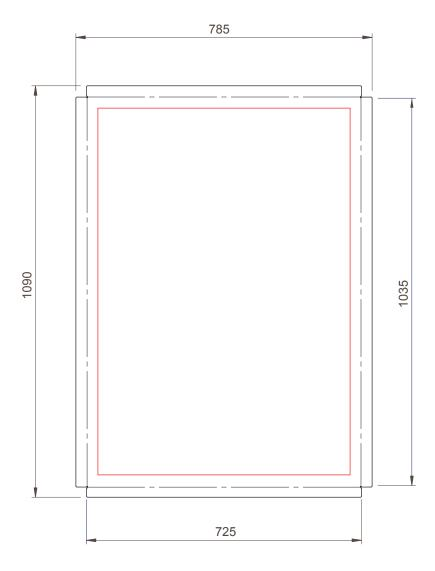
240L left panel - (L)

Applies to Frame Bin Enclosure 240L, with panels (WBE-F240-PAN)

Scale 1:10 @A4

If you intend to create panels with laser cut patterns, the design needs to be kept within the red bounding box. Files must be dxf, eps or ai.

Sublimated or vinyl-wrap images should refer to the dashed lines with additional 10mm of bleed. Images must be minimum 300dpi.



LEFT PANEL - (L)



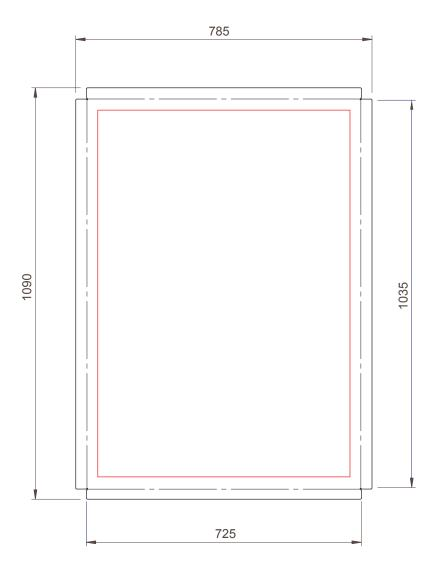
240L right panel - (R)

Applies to Frame Bin Enclosure 240L, with panels (WBE-F240-PAN)

Scale 1:10 @A4

If you intend to create panels with laser cut patterns, the design needs to be kept within the red bounding box. Files must be dxf, eps or ai.

Sublimated or vinyl-wrap images should refer to the dashed lines with additional 10mm of bleed. Images must be minimum 300dpi.



RIGHT PANEL - (R)

