

# linea curved seat

Class: Seats | Family: Linea

# February 2023

AL 2010

The Linea range is sleek and minimalist yet extremely strong made of stainless steel frames. A curved seat joins this premium range offered with Wood Without Worry and coloured aluminium battens.

For tailored curves, the minimum internal radius is 1.5 metre or 59".

MCODE: LIS10-C

> AL Arc Length (outermost) CL Chord Length ER External Radius IR Internal Radius

OVERALL DIMENSIONS: Concave 745W x 790H x 2025CL (mm) 29 3/8" W x 31 1/8" H x 79 3/4" CL

Convex 745W x 790H x 1930 CL (mm) 29 3/8" W x 31 1/8" H x 76" CL

#### WEIGHT:

Approximate only and depends on materials selected. 75 kg | 165 lbs

Select one box per category to specify your product.

### CONFIGURATION:

Street Furniture Australia highly recommends using standard curves where possible.

□ Concave (standard)

- $\Box$  Convex (standard)
- □ Custom curve\*

\*To specify, choose Convex or Concave, and provide the Arc Length and Internal and/or External Radius. A setup fee and additional lead time applies to each custom curve.

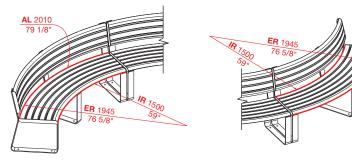
## BATTEN:

See colour chart

Aluminium woodgrain

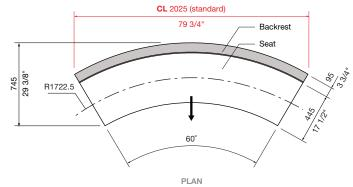
Aluminium powder coated

FRAME: <u>See colour chart</u> Stainless 304 powder coated

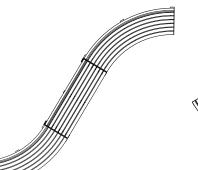


CONCAVE

CONVEX









MIX CURVED AND STRAIGHT CONVEX SEAT + STRAIGHT SEAT + CONCAVE SEAT 3570 W x 3748 L (mm) 140 1/2" W x 147 1/2" L MIX SEAT AND BENCH CONVEX SEAT + CURVED BENCH 1245 W x 3375 L (mm) 49" W x 132 7/8" L

CONFIGURATION EXAMPLES

## © Street Furniture Australia Pty Limited ABN 46 070 910 100

Street Furniture Australia is ISO-certified by QAS International in Quality, Environment, Health and Safety. All products are made-to-order, quality-controlled and dispatched from the inhouse factory floor. LIS10-C SHEET 1/2

# linea curved seat

Class: Seats | Family: Linea

# February 2023

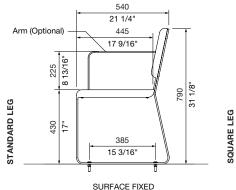


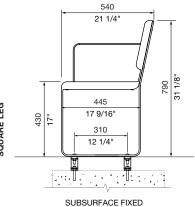
## LEG AND MOUNTING:

- □ Standard Leg
  - Surface fixed
  - □ Subsurface fixed
  - Freestanding

## □ Square Leg

- Choose a Square Leg for when placing Linea seats and benches side-by-side to ensure the legs perfectly align.
- □ Subsurface fixed
- 🗆 Wall
- Fixed to side of wall
- Plinth
- Fixed on top of wall





### ARM:

Dark armrests are not recommended for areas in direct sunlight.

□ Integral arms qty 2

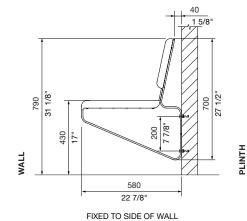
Some options incur additional fees and lead time.

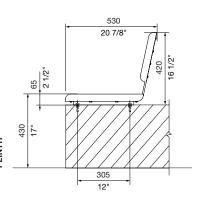
### Need more information?

For a brochure, image gallery, CAD downloads, installation and maintenance guides, go to: <u>streetfurniture.com/au/product/linea-curved-seat/</u>

Quick links:

streetfurniture.com/au/colour-chart/ streetfurniture.com/au/warranty/ streetfurniture.com/au/parts-promise/





FIXED ON TOP OF WALL

SIDE VIEW

## © Street Furniture Australia Pty Limited ABN 46 070 910 100

Street Furniture Australia is ISO-certified by QAS International in Quality, Environment, Health and Safety. All products are made-to-order, quality-controlled and dispatched from the inhouse factory floor. LIS10-C SHEET 2/2