



Class: Benches | Family: Linea

February 2023

The Linea range is sleek and minimalist. 100% stainless steel frames support many different colours, lengths and mounting types, including plinth and wall-fixed options.

For tailored curves, the minimum internal radius is 1 metre or 39 3/8".

MCODE: LIB6-C

AL Arc Length (outermost)
CL Chord Length
ER External Radius
IR Internal Radius

OVERALL DIMENSIONS: 635W x 430H x 1930CL (mm) 25" W x 17" H x 76" CL

#### WEIGHT:

Approximate only and depends on materials selected. 22-40 kg | 48-90 lbs

Select one box per category to specify your product.

### LEG AND MOUNTING:

- ☐ Standard Leg
  - ☐ Surface fixed
  - ☐ Subsurface fixed
  - ☐ Freestanding
- ☐ Concave Wall
- $\square$  Fixed to side of wall
- ☐ Convex Wall
  - ☐ Fixed to side of wall
- ☐ Plinth
  - $\square$  Fixed on top of wall

#### BATTEN:

## See colour chart

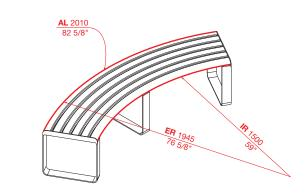
- ☐ Aluminium woodgrain
- ☐ Aluminium powder coated

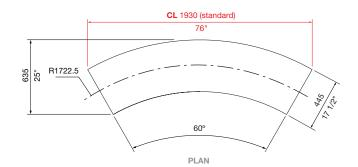
### FRAME:

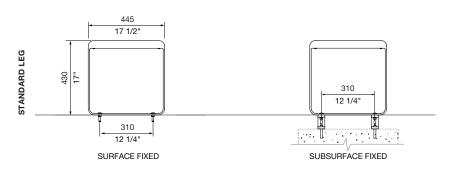
# See colour chart

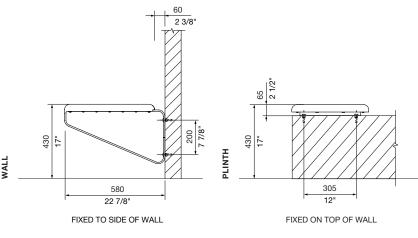
Stainless 304 powder coated

Some options incur additional fees and lead time.









SIDE VIEW

© Street Furniture Australia Pty Limited ABN 46 070 910 100

LIB6-C SHEET 1/2





Class: Benches | Family: Linea

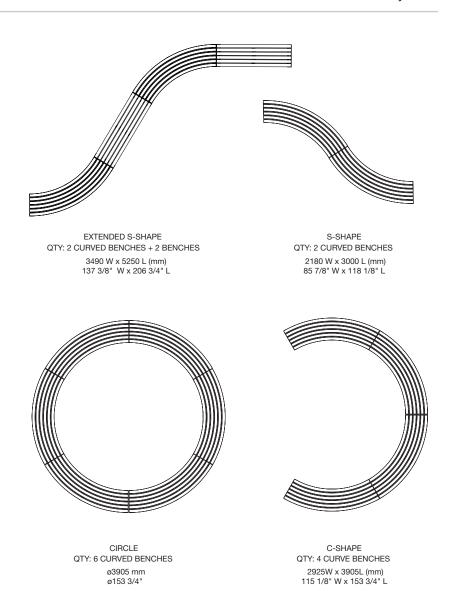
February 2023

#### Need more information?

For a brochure, image gallery, CAD downloads, installation and maintenance guides, go to: streetfurniture.com/au/product/linea-curved-bench/

#### Quick links:

streetfurniture.com/au/colour-chart/ streetfurniture.com/au/warranty/ streetfurniture.com/au/parts-promise/



### CONFIGURATION EXAMPLES