classic plaza table

street furniture™ technical sheets

product name	mcode	page
Classic Plaza Table	CMP6	2
Classic Plaza DDA Table	CMP6-DDA	4



Last updated: July 2023



classic plaza table

Class: Tables | Family: Classic Plaza

July 2023

Classic picnic table with curved edges supported by strong stainless steel frames.

MCODE: CMP6

DIMENSIONS:

740W x 720H x various lengths (mm) 29 1/8" W x 28 3/8" H x various lengths

Select one box per category to specify your product.

LENGTH:

- □ 1750mm | 68 7/8"
- □ 2100mm | 82 11/16"
- □ Tailored

FRAME:

☐ Stainless 304 powder coated (see colour chart)

LEG AND MOUNTING:

- ☐ Surface fixed
- ☐ Subsurface fixed
- ☐ Core drilled (300mm below ground)

BATTEN:

Street Furniture Australia uses sustainable timber from certified managed forests. Timber requires oiling every three months. For a timber look with low maintenance, choose aluminium woodgrain.

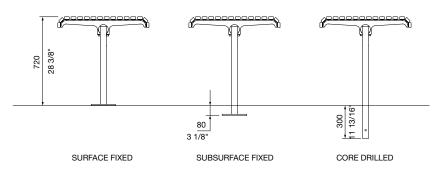
- ☐ Eco-certified hardwood oiled
- ☐ Aluminium anodised
- ☐ Aluminium powder coated (see colour chart)
- ☐ Aluminium woodgrain (see colour chart)
- □ Tailored

BATTEN END CAP:

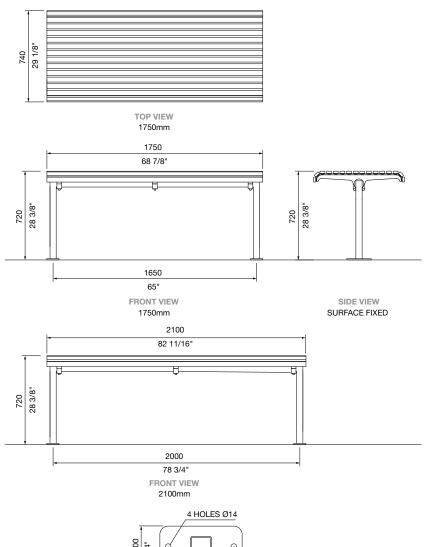
Solid powder colour applies to aluminium battens only.

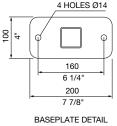
- ☐ Match batten colour
- ☐ Match frame colour
- ☐ Tailored (see colour chart)

Some options incur additional fees and lead time.



LEG AND MOUNTING OPTIONS





SURFACE FIXED

© Street Furniture Australia Pty Limited ABN 46 070 910 100

CMP6 SHEET 2/5





classic plaza table

Class: Tables | Family: Classic Plaza

July 2023

COMPATIBLE SEATING:

Refer to separate technical sheet.

☐ Classic Plaza DDA Seat (CMP5)

☐ Classic Plaza Bench (CMP4)

CHESS BOARD:

☐ None

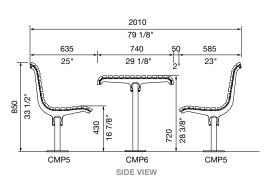
☐ Anodised Aluminium Chess Board 405mm x 405mm | 15 15/16" x 15 15/16"

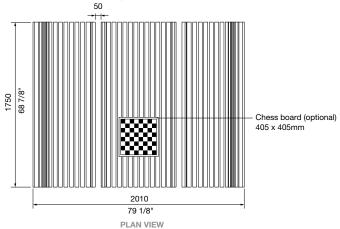
Need more information?

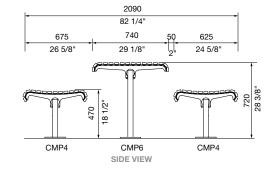
For a brochure, image gallery, CAD downloads, installation and maintenance guides, go to: streetfurniture.com/au/product/classic-plaza-table/

Quick links:

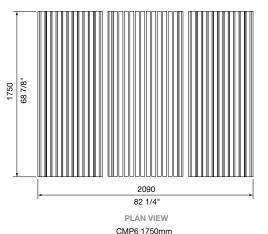
streetfurniture.com/au/colour-chart/ streetfurniture.com/au/warranty/ streetfurniture.com/au/parts-promise/







CMP6 1750mm



SETTING OPTIONS



classic plaza dda table

Class: Tables | Family: Classic Plaza

July 2023

Classic picnic table with curved edges supported by strong stainless steel frames. Complies with AS1428.2-1992.

MCODE: CMP6-DDA

DIMENSIONS:

740W x 850H x various lengths (mm) 29 1/8" W x 33 1/2" H x various lengths

Select one box per category to specify your product.

LENGTH:

- □ 1750mm | 68 7/8"
- □ 2100mm | 82 11/16"
- □ Tailored

FRAME:

☐ Stainless 304 powder coated (see colour chart)

LEG AND MOUNTING:

- ☐ Surface fixed
- ☐ Subsurface fixed
- ☐ Core drilled (300mm below ground)

BATTEN

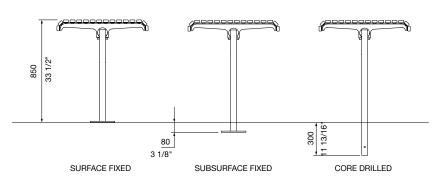
Street Furniture Australia uses sustainable timber from certified managed forests. Timber requires oiling every three months. For a timber look with low maintenance, choose aluminium woodgrain.

- \square Eco-certified hardwood oiled
- $\hfill \square$ Aluminium anodised
- \square Aluminium powder coated (see colour chart)
- \square Aluminium woodgrain (see colour chart)
- □ Tailored

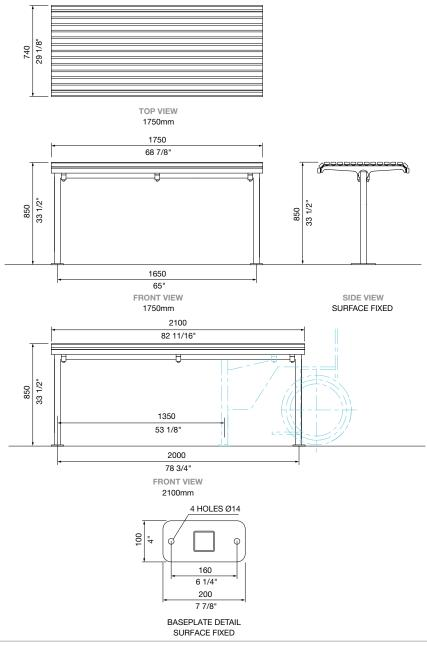
BATTEN END CAP:

Solid powder colour applies to aluminium battens only.

- ☐ Match batten colour
- ☐ Match frame colour
- ☐ Tailored (see colour chart)



LEG AND MOUNTING OPTIONS



© Street Furniture Australia Pty Limited ABN 46 070 910 100

CMP6-DDA SHEET 4/5



classic plaza dda table

Class: Tables | Family: Classic Plaza

July 2023

WHEELCHAIR ACCESS:

DDA tables specified with end-access (one end or both ends) must be fixed to the ground - surface fixed, subsurface fixed or core drilled.

☐ Side access

☐ Access from 1 end

☐ Access from both ends (only for 2100mm)

COMPATIBLE SEATING:

☐ Classic Plaza Seat for DDA setting (CMP5)

☐ Surface fixed

☐ Subsurface fixed

☐ Core drilled (300mm below ground)

☐ Classic Plaza Bench for DDA setting (CMP4)

☐ Surface fixed

☐ Subsurface fixed

☐ Core drilled (300mm below ground)

CHESS BOARD:

☐ None

☐ Anodised Aluminium Chess Board 405mm x 405mm | 15 15/16" x 15 15/16"

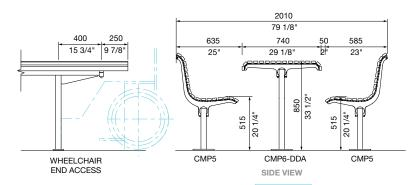
Some options incur additional fees and lead time.

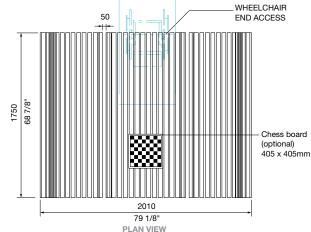
Need more information?

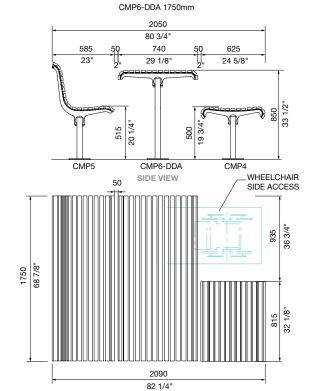
For a brochure, image gallery, CAD downloads, installation and maintenance guides, go to: streetfurniture.com/au/product/classic-plaza-ddatable/

Quick links:

streetfurniture.com/au/colour-chart/ streetfurniture.com/au/warranty/ streetfurniture.com/au/parts-promise/







PLAN VIEW
CMP6-DDA 1750mm
SETTING OPTIONS

CMP6-DDA SHEET 5/5