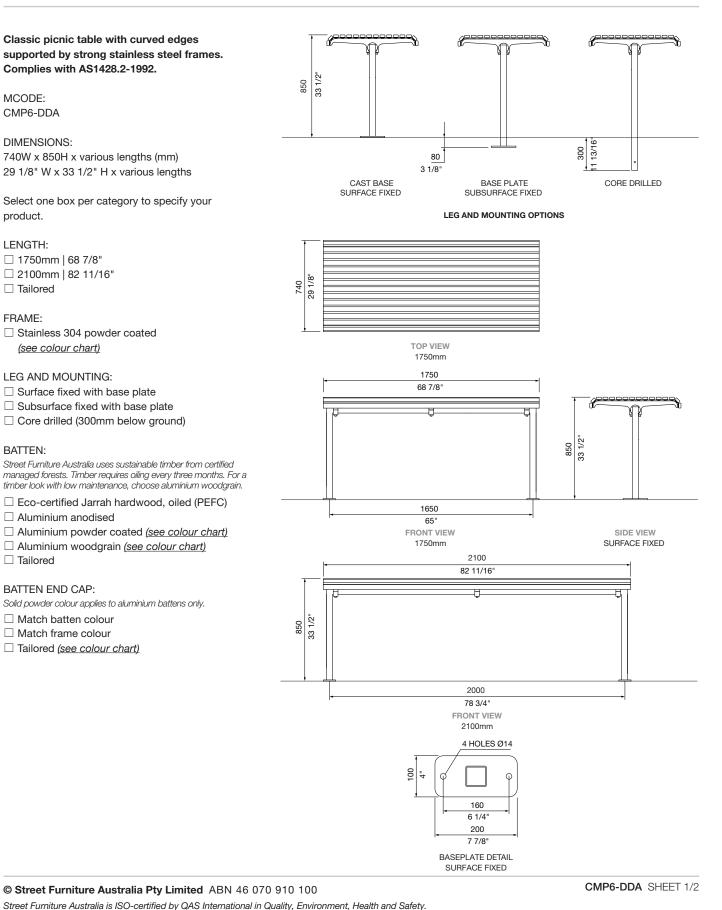


classic plaza dda table

Class: Tables | Family: Classic Plaza

September 2020



All products are made-to-order, quality-controlled and dispatched from the inhouse factory floor.



classic plaza dda table

2010

79 1/8

Class: Tables | Family: Classic Plaza

September 2020

WHEELCHAIR ACCESS:

When specifying DDA table with wheelchair access for one or both ends it must be fixed to the ground —surface fixed, subsurface fixed or core drilled.

- □ Side access
- □ Access from 1 end
- □ Access from both ends
- □ Tailored

COMPATIBLE SEATING:

- □ Classic Plaza Seat for DDA setting (CMP5)
 - \Box Surface fixed with base plate
 - \Box Subsurface fixed with base plate
 - Core drilled (300mm below ground)

□ Classic Plaza Bench for DDA setting (CMP4)

- □ Surface fixed with base plate
- □ Subsurface fixed with base plate
- \Box Core drilled (300mm below ground)

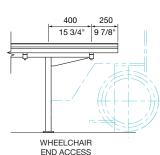
Some options incur additional fees and lead time.

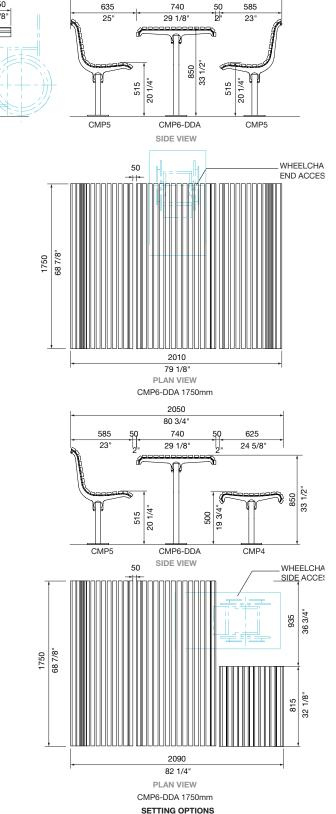
Need more information?

For a brochure, image gallery, CAD downloads, installation and maintenance guides, go to: <u>streetfurniture.com/au/product/classic-plaza-dda-table/</u>

Quick links:

streetfurniture.com/au/colour-chart/ streetfurniture.com/au/warranty/ streetfurniture.com/au/parts-promise/





© Street Furniture Australia Pty Limited ABN 46 070 910 100

Street Furniture Australia is ISO-certified by QAS International in Quality, Environment, Health and Safety. All products are made-to-order, quality-controlled and dispatched from the inhouse factory floor. CMP6-DDA SHEET 2/2