# Cassic

Elegant and timeless since 1978

111 F 18

A Land Land

1

JEL NORSHING

THE REPAILING THE REPAILING THE REPAIL OF TH

521

ZA HANNE/





## Wood Without Worry™

Bush Cherry

Curry Bitch

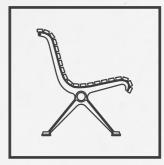
Woodgrain aluminium is perfect for clients seeking a warm timber look with low maintenance. Available in 5 shades. Wenge

Beach Oak (Grey)



Spotted Gum

**Classic Plaza** 



**Classic Galleria** 



**Classic Promenade** 

03

13



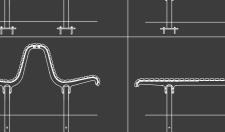
## classic plaza

matrix system

	SEAT (CMP1)	DDA SEAT (CMP5)	BENCH (CMP4)	TABLE (CMP6)	DDA TABLE (CMP6-DDA)
SURFACE FIXED (SFX)	optional arm				
SUBSURFACE FIXED (SSFX)					
CORE DRILLED (CD)					
	BACK-TO (CMF	D-BACK 21A)	PLATFOR (CM	M BENCH IP9)	
SURFACE FIXED (SFX)			e		
SUBSURFACE FIXED (SSFX)					
		<u> </u>			

CORE DRILLED

## (CD)




#### STANDARD LENGTH

1750	ı —

2100	

#### CLASSIC PLAZA SEAT (CMP1) Page 7



Surface Fixed, with Arms

✓ Comfortable curved edges ✓ Strong stainless steel frames

✓ Variety of batten options

#### CLASSIC PLAZA BACK-TO-BACK (CMP1A) Page 7



Surface Fixed

✓ Comfortable two-side seating ✓ Strong stainless steel frames ✓ Variety of batten options

#### CLASSIC PLAZA TABLE (CMP6) Page 10




Surface Fixed

✓ Contoured edges ✓ Strong stainless steel frames ✓ Variety of batten options

#### CLASSIC PLAZA DDA SEAT (CMP5)

Page 7



Surface Fixed, with Arms

- $\checkmark$  Upright and complies with DDA requirements
- ✓ Comfortable curved edges
- ✓ Strong stainless steel frames
- ✓ Variety of batten options

#### CLASSIC PLAZA BENCH (CMP4)

Page 8



Surface Fixed

- ✓ Comfortable curved edges
- ✓ Strong stainless steel frames
- ✓ Variety of batten options

### CLASSIC PLAZA DDA TABLE (CMP6-DDA)

Page 10



Surface Fixed, 1 Side Access for Wheelchair

✓ Wheelchair friendly and complies with AS1428.2-1992

- ✓ Contoured edges
- ✓ Strong stainless steel frames
- ✓ Variety of batten options



### The Classic Plaza Seat features slender battens in a wave profile, made from eco-certified hardwood or aluminium, supported by strong stainless steel powder coated frames





Classic Plaza Seat CMP1 Aluminium Bush Cherry battens with aluminium polished arms and Palladium Silver frames. 705W x 795H x 1750L | 27 3/4" W x 31 1/4" H x 68 7/8" L



02

Classic Plaza DDA Seat CMP5 Aluminium Spotted Gum battens with Textura Monument arms and frames. 705W x 840H x 1750L | 27 3/4" W x 33 1/8" H x 68 7/8" L



#### 03

#### Classic Plaza Seat CMP1

Aluminium Bush Cherry battens with Palladium Silver frames. 705W x 795H x 2100L | 27 3/4" W x 31 1/4" H x 82 11/16" L



04

#### Classic Plaza Back-to-Back CMP1A

Aluminium Beach Oak (Grey) battens with Palladium Silver frames. 1420W x 795H x 2100L | 55 15/16" W x 31 1/4" H x 82 11/16" L



01

**Classic Plaza Bench CMP4** Aluminium Bush Cherry battens with Palladium Silver frames. 625W x 420H x 1750L | 24 5/8" W x 16 9/16" H x 68 7/8" L



03

#### **Classic Plaza Bench CMP4**

Aluminium Curly Birch battens and Dark Bronze frames. 625W x 420H x 1750L | 24 5/8" W x 16 9/16" H x 68 7/8" L



#### 02

#### Classic Plaza Bench CMP4

Aluminium Spotted Gum with Textura Monument frames. 625W x 420H x 1750L | 24 5/8" W x 16 9/16" H x 68 7/8" L



#### 04

#### Classic Plaza Bench CMP4

Aluminium anodised battens with Pale Eucalypt frames. 625W x 420H x 1750L | 24 5/8" W x 16 9/16" H x 68 7/8" L





Classic Plaza Platform CMP9 Aluminium Spotted Gum battens with Monument frames. 1820W x 390H x 1750L | 71 5/8" W x 15 3/8" H x 68 7/8" L



#### 03

Classic Plaza Platform CMP9

Aluminium Beach Oak (Grey) battens with Dark Bronze frames. 1820W x 390H x 1750L | 71 5/8" W x 15 3/8" H x 68 7/8" L



02

Classic Plaza Platform CMP9 Aluminium anodised battens with Palladium Silver frames. 1820W x 390H x 1750L | 71 5/8" W x 15 3/8" H x 68 7/8" L



04

Classic Plaza Platform CMP9

Aluminium Bush Cherry battens with Monument frames. 1820W x 390H x 1750L | 71 5/8" W x 15 3/8" H x 68 7/8" L



01

Classic Plaza Table CMP6 Aluminium Bush Cherry battens with Palladium Silver frames.

740W x 720H x 1750L | 29 1/8" W x 28 3/8" H x 68 7/8" L



03

Classic Plaza Setting CMP6 - CMP4

Classic Plaza Table with Seat and Bench with aluminium Curly Birch battens and Monument frames. Optional Chess Board.



#### 02

Classic Plaza Setting CMP6 + CMP5 Classic Plaza Table and Benches with aluminium Beach Oak (Grey) battens and Pale Eucalypt Green frames. 2100W x 850H x 1750L | 82 11/16" W x 28 3/8" H x 68 7/8" L



#### 04

Accessible, adheres to DDA.

Classic Plaza DDA Setting CMP6-DDA + CMP5 Classic Plaza DDA Table and DDA Benches with aluminium Spotted Gum battens and Monument frames. 2100W x 720H x 2100L | 82 11/16" W x 28 3/8" H x 82 11/16" L 2100W x 850H x 2100L | 82 11/16" W x 33 7/16" H x 82 11/16" L



## **Classic Plaza**

## How to order in 6 steps

Select one per category to specify your product.

- 1. Select product (refer to page 3)
  - Classic Plaza Seat (CMP1)
  - Classic Plaza DDA Seat (CMP5) •
  - Classic Plaza Back-to-Back (CMP1A) •
  - Classic Plaza Bench (CMP4) •
  - Classic Plaza Platform (CMP9) •
  - Classic Plaza Table (CMP6) •
  - Classic Plaza DDA Table (CMP6-DDA) •

#### 2. Select configuration

- 1750mm length | 68 7/8"
- 2100mm length | 82 11/16"
- Tailored length

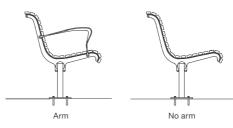
#### 3. Select mounting



(80mm below ground)

Core Drilled (300mm below ground)

#### 4. Select arm or no arms (seats only)

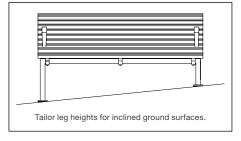


5. Select batten colour



For further tailoring, contact us to speak with a sales consultant.

Australia 1800 027 799 United States +1 877 406 6434 International +61 2 8774 8888 Email info@streetfurniture.com



#### 6. Select frame colour



Colours shown are indicative only, variations may occur in printing.

## classic galleria

matrix system

	SEAT (CMG1)	DDA SEAT (CMG5)	BENCH (CMG4)	SLIM BENCH (CMG8)	TABLE (CMG6)	DDA TABLE (CMG6-DDA)
01 Splay	optional arm		$\sum$			
02 Arch						
04 Pedestal						
06 Tee						
07 Wall						
11 Plinth						

#### STANDARD LENGTH







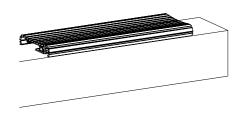
#### CLASSIC GALLERIA SEAT (CMG1) Page 17



Splay Leg, Freestanding, with Arms

✓ Comfortable wave profile
✓ Variety of leg and batten options

#### CLASSIC GALLERIA BENCH (CMG4) Page 18



Plinth Mount, Surface Fixed

✓ Comfortable wave profile
✓ Variety of leg and batten options

## CLASSIC GALLERIA TABLE

Page 20



Tee Leg, Surface Fixed, 1 Side Access for Wheelchair

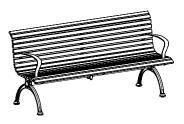
✓ Contoured edges
✓ Strong cast aluminium frames

 $\checkmark$  Variety of leg and batten options

13 of 30 Street Furniture Australia 1800 027 799 streetfurniture.com

## CLASSIC GALLERIA DDA SEAT (CMG5)

Page 17



Arch Leg, Freestanding, with Arms

 $\checkmark$  Upright and complies with DDA requirements

- ✓ Comfortable wave profile
- $\checkmark$  Variety of leg and batten options

### CLASSIC GALLERIA SLIM BENCH (CMG8)

Page 19



Tee Leg, Freestanding

- ✓ Slim flat top profile
- $\checkmark$  Mitred slim bench also available
- $\checkmark$  Variety of leg and batten options

#### CLASSIC GALLERIA DDA TABLE (CMG6-DDA)

Page 20



Tee Leg, Surface Fixed, 1 Side Access for Wheelchair

- ✓ Complies with AS1428.2-1992
- ✓ Contoured edges
- $\checkmark$  Strong cast aluminium frames

## Classic Galleria

STATIST'S

MIRT NO. OF CALIFORNIA

1.00

A 200 12

This classic range features slender battens in a comfortable curved profile, made from eco-certified hardwood or aluminium, with a variety of leg designs.

Andread The state of the state of



American





Classic Galleria Seat CMG101 Eco-certified hardwood battens with Palladium Silver Splay legs and polished angle arms. 705W x 790H x 1750L | 27 3/4" W x 31 1/8" H x 68 7/8" L



#### 03

Classic Galleria Seat CMG104 Woodgrain Spotted Gum battens with Textura Monument frames

705W x 790H x 1750L | 27 3/4" W x 31 1/8" H x 68 7/8" L



02 Classic Galleri

Classic Galleria DDA Seat CMG502 Aluminium anodised battens with Palladium Silver Arch legs and angle arms. 590W x 835H x 1750L | 23 1/4" W x 32 7/8" H x 68 7/8" L



04

Classic Galleria Seat CMG104 Jasper battens, Palladium Silver Pedestal legs and polished angle arms. 705W x 790H x 1750L | 27 3/4" W x 31 1/8" H x 68 7/8" L



01

Classic Galleria Bench CMG401 Eco-certified hardwood battens with Palladium Silver Splay legs. 615W x 435H x 1750L | 24 3/16" W x 17 1/8" H x 68 7/8" L



03

Classic Galleria Bench CMG404 Jasper battens with Monument Pedestal legs. 615W x 435H x 1750L | 24 3/16" W x 17 1/8" H x 68 7/8" L



#### 02

**Classic Galleria Bench CMG402** Textura Monument battens with Arch legs.

615W x 435H x 1750L | 24 3/16" W x 17 1/8" H x 68 7/8" L



#### 04

#### Classic Galleria Bench CMG402

Aluminium Bush Cherry battens with Palladium Silver Arch legs. 615W x 435H x 1750L | 24 3/16" W x 17 1/8" H x 68 7/8" L





Classic Galleria Slim Bench CMG811 Aluminium Beach Oak (Grey) battens and Palladium Silver frames, plinth-fixed. 440W x 435H x 1750L | 17 5/16" W x 17 1/8" H x 68 7/8" L



#### 02

Classic Galleria Slim Bench CMG810 Aluminium Bush Cherry battens and Palladium Silver frames, wall-fixed. 440W x 435H x 1750L | 17 5/16" W x 17 1/8" H x 68 7/8" L



#### 03

Classic Galleria Slim Bench CMG806 Pearl White battens and Palladium Silver frames, Tee Leg.

440W x 435H x 1750L | 17 5/16" W x 17 1/8" H x 68 7/8" L



#### 04

**Classic Galleria Mitred Slim Bench CMG804-M** Eco-certified battens and Palladium Silver frames, Pedestal Leg.

1750W x 435H x 1750L | 68 7/8" W x 17 1/8" H x 68 7/8" L



01

Classic Galleria Setting CMG606 + CMG806 Classic Galleria Table and Slim Benches, Eco-certified hardwood battens and Night Sky frames. 1720W x 720H x 1750L | 67 11/16" W x 28 3/8" H x 68 7/8" L



03

Classic Galleria Setting CMG606 + CMG106 Classic Galleria Table and Seats. Aluminium Spotted Gum battens, Textura Monument Tee legs.

2020W x 790H x 1750L | 79 1/2" W x 31 1/8" H x 68 7/8" L



#### 02

Classic Galleria Setting CMG606 + CMG406 Classic Galleria Table and Benches. Aluminium Beach Oak (Grey) battens, Palladium Silver frames. 2070W x 720H x 2100L | 81 1/2" W x 28 3/8" H x 82 11/16" L



#### 04

Accessible, adheres to DDA,

Classic Galleria DDA Setting CMG606 + CMG805 Classic Galleria DDA Table and Slim Benches. Aluminium Bush Cherry battens, Core Ten Tee and Pedestal legs. 1720W x 835H x 2100L | 67 11/16" W x 32 7/8" H x 82 11/16" L

## **Mitred slim bench**

Create 90° corners with mitred hardwood battens or aluminium battens.

## **Classic Galleria**

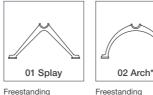
### How to order in 6 steps

Select one per category to specify your product.

- 1. Select product (refer to page 13)
  - Classic Galleria Seat (CMG1)
  - Classic Galleria DDA Seat (CMG5)
  - Classic Galleria Bench (CMG4) •
  - Classic Galleria Slim Bench (CMG8) •
  - Classic Galleria Mitred Slim Bench (CMG8-M) •
  - Classic Galleria Table (CMG6) •
  - Classic Galleria DDA Table (CMG6-DDA) •

#### 3. Select legs and mounting

Legs may require basic assembly on-site.





Surface Fixed

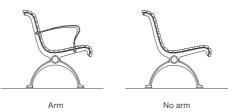
Surface Fixed Sub-surface Fixed

Freestanding Surface Fixed Sub-surface Fixed

Freestanding Sub-surface Fixed Surface Fixed

\*Arch leg is not available for Slim Bench. \*\*Tables only use Post or Tee leg.

#### 4. Select arm or no arms (seats only)



#### 5. Select batten colour



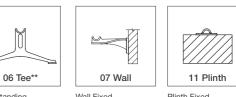
21 of 30 Street Furniture Australia 1800 027 799 streetfurniture.com

For further tailoring, contact us to speak with a sales consultant.

Australia 1800 027 799 United States +1 877 406 6434 International +61 2 8774 8888 Email info@streetfurniture.com

#### 2. Select configuration

- 1750mm length | 68 7/8"
- 2100mm length | 82 11/16"
- Tailored length



Sub-surface Fixed



Plinth Fixed

6. Select frame colour



Colours shown are indicative only, variations may occur in printing.

## classic promenade

matrix system



#### STANDARD LENGTH

	1	
	1	
1750		. 2100
	4	L 2100

CLASSIC PROMENADE SEAT (CMR1) Page 27 Splay Leg, Freestanding ✓ Heritage-style design ✓ Comfortable wave profile ✓ Variety of batten options CLASSIC PROMENADE SEAT (CMR1)

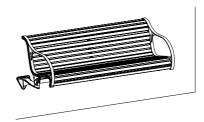


Pedestal Leg, Freestanding

✓ Heritage-style design ✓ Comfortable wave profile ✓ Variety of batten options

## CLASSIC PROMENADE SEAT (CMR1)

Page 27



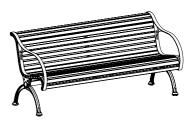
Wall Mount, Surface Fixed

✓ Heritage-style design ✓ Comfortable wave profile ✓ Variety of batten options

#### 23 of 30 Street Furniture Australia 1800 027 799 streetfurniture.com

#### CLASSIC PROMENADE SEAT (CMR1)

Page 27

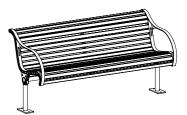


Arch Leg, Freestanding

- √ Heritage-style design
- ✓ Comfortable wave profile
- ✓ Variety of batten options

### CLASSIC PROMENADE SEAT (CMR1)

Page 27

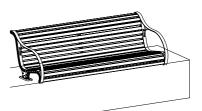


Post Leg, Freestanding

- ✓ Heritage-style design
- ✓ Comfortable wave profile
- ✓ Variety of batten options

#### CLASSIC PROMENADE SEAT (CMR1)

Page 27



Plinth Mount, Surface Fixed

- ✓ Heritage-style design
- ✓ Comfortable wave profile
- ✓ Variety of batten options

## Classic Promenade

Premium heritage-style seat with slender battens in a wave profile, made from eco-certified hardwood or aluminium, and a variety of leg designs.







**Classic Promenade Seat CMR101** Aluminium anodised battens and Palladium Silver Splay legs. 725W x 800H x 1750L | 28 9/16" W x 31 1/2" H x 68 7/8" L



#### 03

Classic Promenade Seat CMR104 Eco-certified hardwood battens with Pedestal leg, Palladium Silver frames.

725W x 800H x 1750L | 28 9/16" W x 31 1/2" H x 68 7/8" L



02

Classic Promenade Seat CMR102 Jasper battens with Textura monument frames and Arch legs. 725W x 800H x 1750L | 28 9/16" W x 31 1/2" H x 68 7/8" L



#### 04

Classic Promenade Seat CMR107 Woodgrain Beach Oak (Grey) battens, Palladium Silver wall mount.

725W x 800H x 1750L | 28 9/16" W x 31 1/2" H x 68 7/8" L

## **Classic Promenade**

## How to order in 5 steps

Select one per category to specify your product.

#### 1. Select configuration

- 1750mm length | 68 7/8"
- 2100mm length | 82 11/16"
- Tailored length

#### 2. Select legs and mounting

Legs may require basic assembly on-site.



奰 04 Pedestal

Surface Fixed

Sub-surface Fixed

Freestanding Surface Fixed Sub-surface Fixed

Freestanding Surface Fixed Sub-surface Fixed

02 Arch

Surface Fixed Sub-surface Fixed Core Drilled

#### 3. Select batten colour

Aluminium Wenge Aluminium Bush Cherry Aluminium Spotted Gum Aluminium Beach Oak Grey Aluminium Curly Birch Aluminium powder coated (For the full colour chart, go to streetfurniture.com/colour-chart Aluminium anodised Eco-certified hardwood (Timber requires oiling every three months)

#### 5. Select Bullnose Tie Rod finish

- Aluminium Anodised
- Aluminium Powder Coated (See Colour Chart)
- Tailored

For further tailoring, contact us to speak with a sales consultant.

Australia 1800 027 799 United States +1 877 406 6434 International +61 2 8774 8888 Email info@streetfurniture.com







Wall Fixed

Plinth Fixed

#### 4. Select frame colour



Colours shown are indicative only, variations may occur in printing.


## **Colour chart**

Solid Range Some colours are available ir	n Textura, a scratch-resistant fir	nish for low maintenance surface	ces.
Palladium Silver Satin GY184C	Ironstone Satin GP136A Textura GL336A	Deep Ocean Satin GQ103A Textura GJ301A	Jasper Satin GT114A Textura GM314A
Woodland Grey Matt GL205A Textura GL333A	Dark Bronze Matt 9068184K Textura GY30BA	Monument Satin GP129A Textura GL329A	Night Sky Satin GN121A Textura GN305A
Charcoal Metallic GM019A	Wizard Gloss GJ054A	Heritage Green Gloss GK044A	Safety Yellow Gloss ME096A
Pearl White Gloss GA078A Textura GA330A	Mercury Silver* Gloss GW003K	Dark Violet** Gloss 98451926	Pink (Telemagenta)** Jotun Telemagenta Gloss RAL4010

\*Please note Mercury Silver is flat and non-metallic. \*\*Pink and Violet may fade under high sun exposure over time.

#### DuraBright Range

#### Fade-resistant bright colours.



Woodgrain Aluminium Range

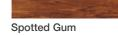
(Previously known as Textured Medium)

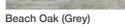
Aluminium battens only. A premium timber look for minimal maintenance - wood without worry.

(Previously known as Textured Dark)



**Bush Cherry** 






Curly Birch



Wenge





# Australian manufacturing.



can the QR code watch our video



















# streetchat

Get news, trends and tips on furnishing the public realm at streetfurniture.com/streetchat

Australia 1800 027 799 International +61 412 488 101

**Email** info@streetfurniture.com N6 391 Park Road, Regents Park NSW 2143, Australia



streetfurniture.com



Australian Institute of Landscape Architects Supporting Corporate Partner



American Society of Landscape Architects Corporate Member No.1173455