traditional bollard



Our bestselling bollard offers simplicity and timeless appeal.

DIMENSIONS:

250L x 250W x 950H (mm) 9 7/8" L x 9 7/8" W x 37 3/8" H

Select one box per category to specify your product.

BODY:

See Colour Chart

☐ Cast aluminium powder coated

MOUNTING:

- ☐ Surface fixed
- ☐ Subsurface fixed
- ☐ Removable surface fixed
- ☐ Removable in-ground
- ☐ Tailored

EYENUT:

- □ None
- ☐ Qty 1
- ☐ Qty 2 (180° apart)
- □ Tailored

REFLECTIVE STRIP:

100mm wide strip.

- ☐ None
- \square Red
- ☐ Yellow ☐ White
- ☐ Tailored

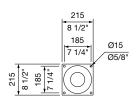
Some options incur additional fees and lead time.

Need more information?

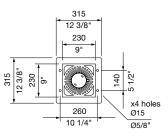
For a brochure, image gallery, CAD downloads, installation and maintenance guides, go to: streetfurniture.com/au/product/traditional-bollard/

Quick links:

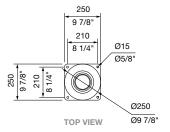
streetfurniture.com/au/colour-chart/
streetfurniture.com/au/warranty/

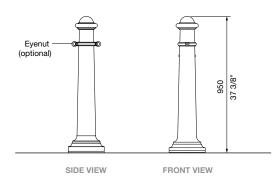


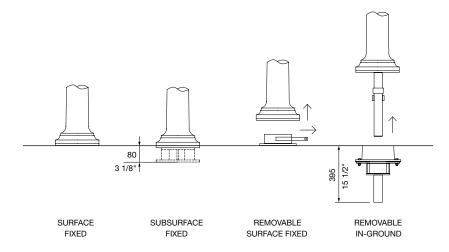
PLAN SUBSURFACE BASEPLATE



PLAN
BASE PAVEMENT SOCKET







MOUNTING OPTIONS

