# linea planter



Strong, sleek and minimalist planters in a wide range of sizes, shapes and colours. Liners included with optional wicking bed for self-watering. Integrated adjustable leg assists with levelling on ground plane.

Select one box per category to specify your product.

#### **CONFIGURATION:**

# Square

- ☐ Square S
  - 445L x 445W x 435H (mm)
  - 17 1/2" W x 17 1/2" L x 17 1/8" H
- ☐ Square M
  - 640L x 640W x 650H (mm)
  - 25 1/4" W x 25 1/4" L x 25 5/8" H
- ☐ Square L
  - 900L x 900W x 650H (mm)
  - 35 3/8" W x 35 3/8" L x 25 5/8" H
- ☐ Square XL
  - 900L x 900W x 940H (mm)
  - 35 3/8" W x 35 3/8" L x 37" H

# Rectangular

- ☐ Rectangular S
- 900L x 445W x 435H (mm)
- 35 3/8" W x 17 1/2" L x 17 1/8" H
- ☐ Rectangular M
  - 900L x 445W x 650H (mm)
  - 35 3/8" W x 17 1/2" L x 25 5/8" H
- □ Rectangular L
  - 900L x 445W x 940H (mm)
  - 35 3/8" W x 17 1/2" L x 37" H

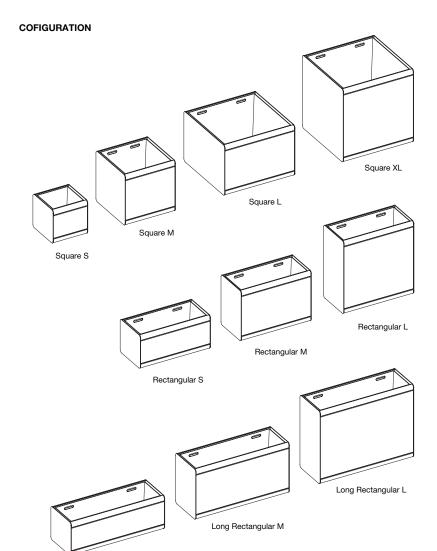
# Long Rectangular

- ☐ Long Rectangular S
  - 1200L x 445W x 435H (mm) 47 1/4" W x 17 1/2" L x 17 1/8" H
- ☐ Long Rectangular M
- - 1200L x 445W x 650H (mm)
  - 47 1/4" W x 17 1/2" L x 25 5/8" H
- ☐ Long Rectangular L
  - 1200L x 445W x 940H (mm)
- 47 1/4" W x 17 1/2" L x 37" H
- □ Tailored

# BODY:

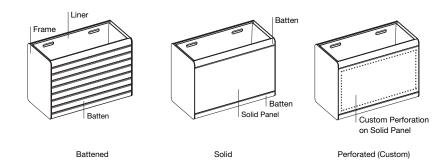
- □ Battened
- ☐ Solid
- ☐ Perforated (Custom)
  - **Download Template Here**

- ☐ Aluminium Woodgrain See Colour Chart
- ☐ Aluminium Powder Coated See Colour Chart
  - ☐ Single Colour
  - ☐ Multicolour
- ☐ Aluminium Anodised
- ☐ Eco-certified Hardwood Oiled\*
- \*Sourced from certified managed forests (PEFC or FSC). Hardwood needs re-oiling every 3 months. For a wood look with low maintenance, choose Aluminium Woodgrain (also known as Wood Without Worry).



# **BODY**

Long Rectangular S





# linea planter



# FRAME:

# See Colour Chart

Fabricated Aluminium Powder Coated

#### MOUNTING:

Universal adjustable leg that can be surface fixed or freestanding.

# LINER:

Black Polyliner

(Square L and XL come with black metal liner.)

# **OPTIONAL EXTRAS:**

Additional cost applies.

- ☐ WaterUps® Wicking Bed (Integrated in the liner with 130mm depth.)
- ☐ Drip Tray
- $\square$  Skirting

(Only available for slopes up to 3°. Not compatible with drip tray.)

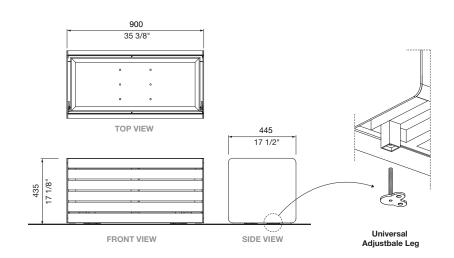
Some options incur additional fees and lead time.

# Need more information?

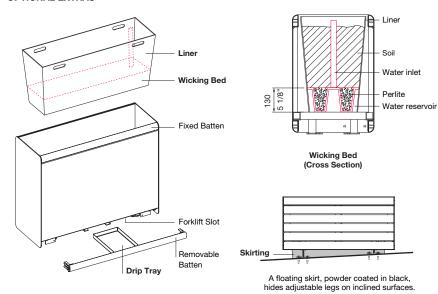
For a brochure, image gallery, CAD downloads, installation and maintenance guides, go to: streetfurniture.com/au/product/linea-planter/

# Quick links:

streetfurniture.com/au/colour-chart/ streetfurniture.com/au/warranty/

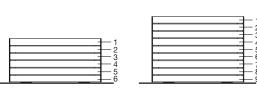


# **OPTIONAL EXTRAS**




# **BATTEN MAP**

Refer to numbers to specify multicolour battens.



For Square S, Rectangular S, Long Rectangular S

For Square M, Square L, Rectangular M, Long Rectangular M



For Square XL, Rectangular L, Long Rectangular L

