vt curved bench



Our most premium all-timber seating range features vertical quarter-bullnose timber battens supported by incredibly strong stainless steel frames. Available in many lengths, colours and mounting types. Available in many lengths, colours and mounting types.

For tailored curves, the minimum internal radius is 1 metre or 39 3/8".

AL Arc Length (outermost)
IR Internal Radius
ER External Radius`

OVERALL DIMENSIONS: 635W x 430H x 1930L (mm) 25" W x 17" H x 76" L

Select one box per category to specify your product.

CONFIGURATION:

Street Furniture Australia highly recommends using standard curves where possible.

☐ Standard

AL 2025mm | 79 3/4"

IR 1500mm | 59"

☐ Tailored*

*To specify, provide the AL and IR. A setup fee and additional lead time applies to each custom curve.

LEGS AND MOUNTING:

- ☐ Standard Leg
 - ☐ Surface Fixed
 - ☐ Subsurface Fixed
 - ☐ Freestanding
- ☐ Wall (Fixed to Side of Wall)
- ☐ Plinth (Fixed on Top of Wall)

BATTEN:

☐ Eco-certified Hardwood Oiled*

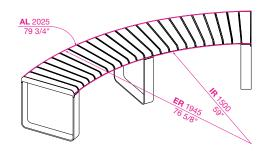
*Sourced from certified managed forests (PEFC or FSC). Hardwood needs re-oiling every 3 months.

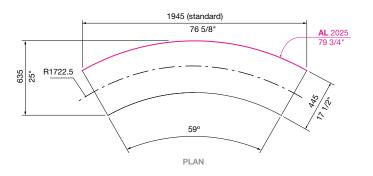
FRAME:

See Colour Chart

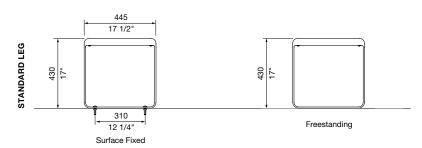
☐ Stainless 304 Powder Coated

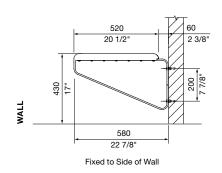
☐ Stainless 316 Powder Coated

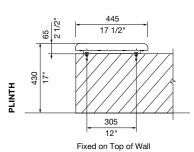




LEG AND MOUNTING









vt curved bench



Some options incur additional fees and lead time.

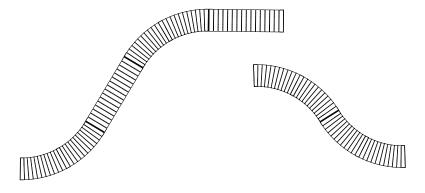
Need more information?

For a brochure, image gallery, CAD downloads, installation and maintenance guides, go to: streetfurniture.com/au/product/vt-curved-bench/

Quick links:

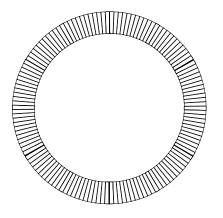
streetfurniture.com/au/colour-chart/
streetfurniture.com/au/warranty/

CONFIGURATION EXAMPLES

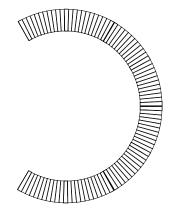


EXTENDED S-SHAPE
QTY: 2 CURVED BENCHES + 2 BENCHES
3490 W x 5250 L (mm)
137 3/8" W x 206 3/4" L

S-SHAPE QTY: 2 CURVED BENCHES 2180 W x 3000 L (mm) 85 7/8" W x 118 1/8" L



CIRCLE QTY: 6 CURVED BENCHES ø3905 mm ø153 3/4"



C-SHAPE QTY: 4 CURVE BENCHES 2925W x 3905L (mm) 115 1/8" W x 153 3/4" L

