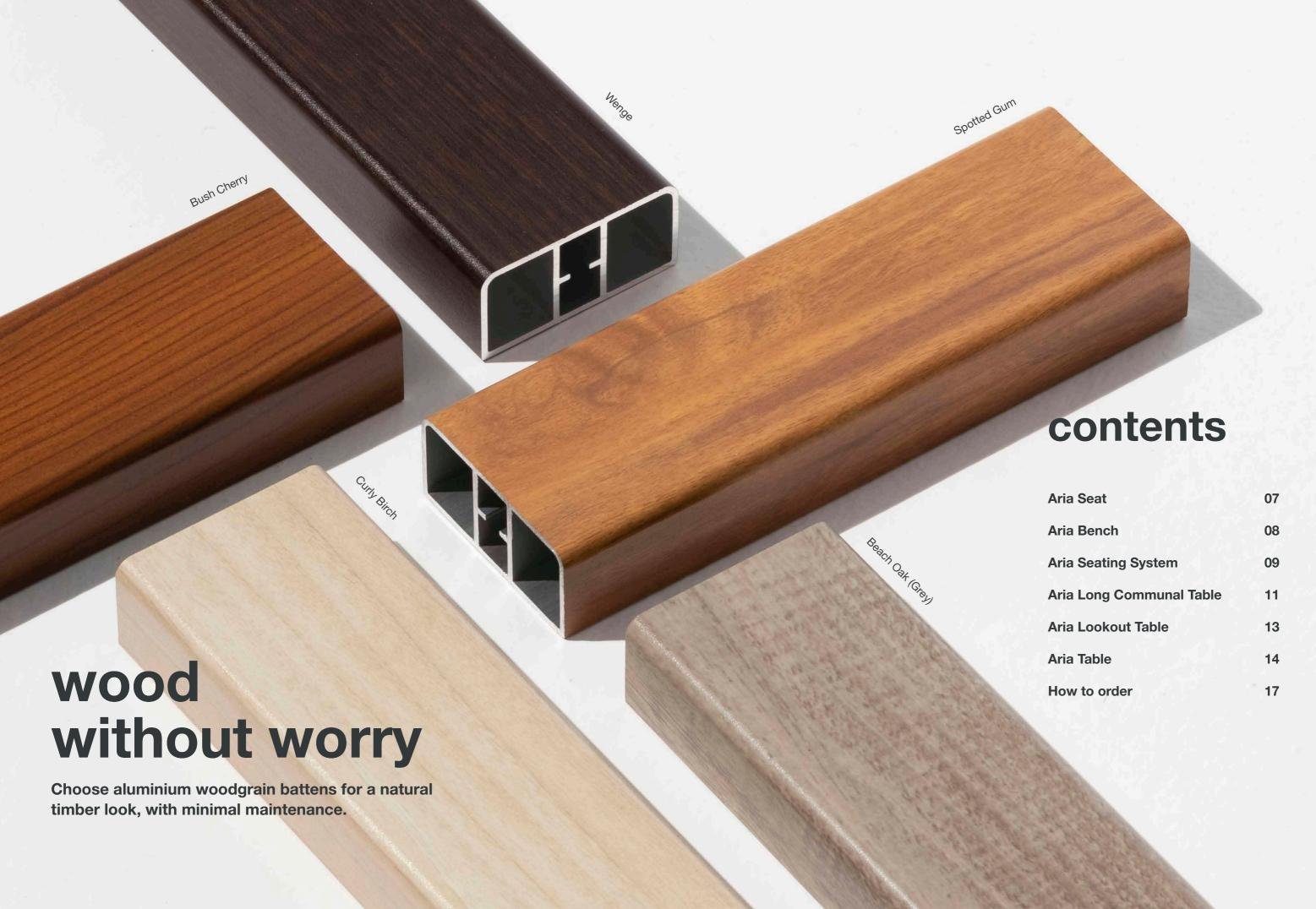


aria

modular furniture system




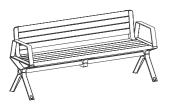


n 8 @ SFA 2023





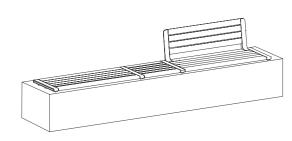






Aria Seat with Splay leg

535W x 1800L x 790H | 21 1/16" W x 70 7/8" L x 31 1/8" H



Plinth is not included

03

Aria Seat and Bench with Connect 180 plinth-fixed 2S-C180-2B

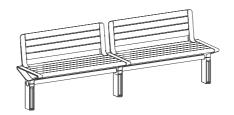
535W x 2880L x 395H | 21 1/16" W x 113 3/8" L x 15 1/2" H



02

Aria Seat with Connect 180 with Pedestal leg 2S-C180

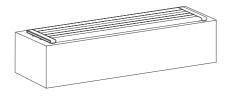
535W x 1740L x 790H | 21 1/16" W x 68 1/2" L x 31 1/8" H



O4

Aria Seat with Pedestal leg

535W x 2340L x 790H | 21 1/16" W x 92 1/8" L x 31 1/8" H



Plinth is not included

01

Aria Bench with plinth-fixed 3B

480W x 1800L x 45H | 18 7/8" W x 70 7/8" L x 1 3/4" H



02

Aria Bench with Connect 180 with Pedestal leg 2B-C180

480W x 1740L x 440H | 18 7/8" W x 68 1/2" L x 17 5/16"



03

Version 8 @ SFA 2023

Aria Bench with Connect 180 with Splay leg 2B-C180-2B


480W x 2880L x 440H | 18 7/8" W x 113 3/8" L x 17 5/16" H



04

Aria Bench with Pedestal leg

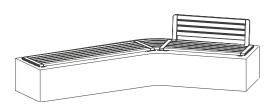
480W x 2340L x 440H | 18 7/8" W x 92 1/8" L x 17 5/16" H





01

Aria Transit with Pedestal leg
1S-1S-1S-C180
535W x 2220L x 790H | 21 1/16" W x 87 3/8" L x 31 1/8" H



Plinth is not included

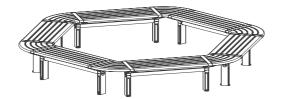
03

Aria Curved with Connect 45 plinth-fixed 2S-C45-3B 1830W x 2870L x 395H | 21 1/16" W x 87 3/8" L x 31 1/8" H



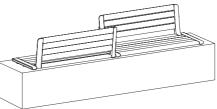
02

Aria Curved with Connect 45 with Splay leg 2S-C45-2B 1415W x 2455L x 790H | 55 3/4" W x 96 5/8" L x 31 1/8" H



04

Aria Hexagon with Pedestal leg 1B-C60-1B-C60-1B-C60-1B-C60-1B-C60 3220W x 3542L x 440H | 126 3/4" W x 139 7/16" L x 17 5/16" H



Plinth is not included

05 Aria Back-to-Back with plinth-fixed

2S-2S

590W x 2340L x 395H | 23 1/4" W x 92 1/8" L x 15 1/2" H



06

Aria Curved with Connect 90 with Pedestal leg 2B-C90-2B-C90-2B

1770W x 2340L x 440H | 69 11/16" W x 92 1/8" L x 17 5/16" H



07

Aria Square with Pedestal leg 2S-C90-2S-C90-2S-C90 2340W x 2340L x 790H | 92 1/8" W x 92 1/8" L x 31 1/8" H



80

Aria S-Shape with Pedestal leg 2S-C90-2B-2S-C90-2B 4640W x 2310L x 790H | 182 11/16" W x 90 15/16" L x 31 1/8" H









Aria Lookout Table and Cafe Stools CMA4, 2T + S1

480W x 1200L x 765H | 18 7/8" W x 47 1/4" L x 30 1/8" H



03

Aria Lookout Table and Cafe Stools

CMA4, 3.5T + S1

480W x 2100L x 765H $\,|$ 18 7/8" W x 82 5/8" L x 30 1/8" H $\,$



02

Aria Lookout Table and Cafe Stools

CMA4, 3T + S1

480W x 1800L x 765H | 18 7/8" W x 70 7/8" L x 30 1/8" H



04

Aria Lookout Table and Cafe Stools

CMA4, 2T-2T + S1

480W x 2400L x 765H | 18 7/8" W x 94 1/2" L x 30 1/8" H

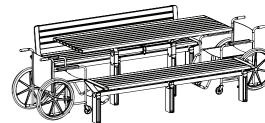


01

Aria Table with Aria Bench and Cafe Stools

CMA6 + CMA4 + S1

1700W x 1800L x 720H | 66 7/8" W x 70 7/8" L x 28 3/8" H



Accessible, adheres to DDA.

Aria DDA Table, wheelchair access with Aria Seat (tall leg) and Bench (tall leg)

CMA6-DDA + CMA1 + CMA4

02

1820W x 2100L x 830H $\,|\,$ 71 5/8" W x 82 5/8" L x 32 5/8" H



03

Aria Long Communal Table with Aria Bench and Cafe Stools

CMA6-L + CMA4 + S1

1700W x 5000L x 830H | 66 7/8" W x 196 7/8" L x 32 5/8" H





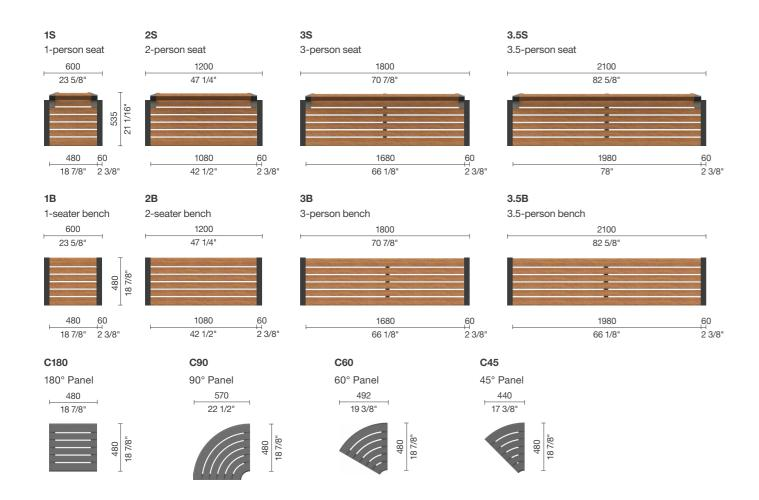
Accessible, adheres to DDA.

Aria Long Communal Table, wheelchair access with Aria Benches (tall leg)

CMA6-L + CMA4

1765W x 5000L x 830H | 69 1/2" W x 196 7/8" L x 32 5/8" H

Build it the way you want.



15 of 18 Street Furniture Australia 2012 2: 2012 streetfurniture.com

method 1

Desktop Configurator

Design an Aria seat and bench configuration. Select parts to create your own shape. Choose colours, arms and legs.

Go to <u>build.streetfurniture.com</u>




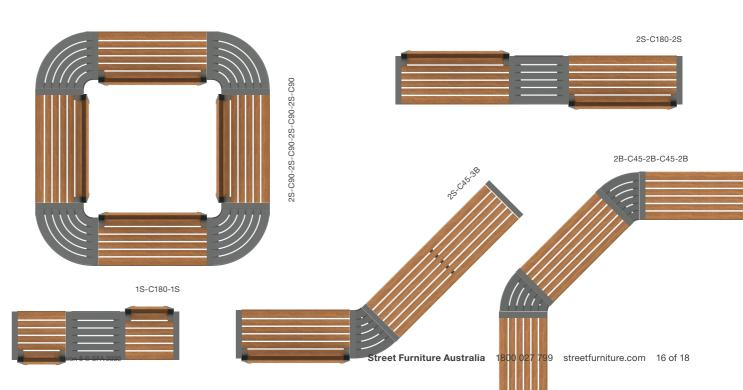
method 2

Get CAD Files

Download or request cad files from your local sales representative. DWG, SKP, RFA files available.

Go to streetfurniture.com/sign-up



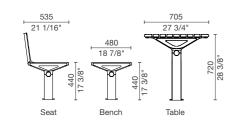


How to order in 7 steps

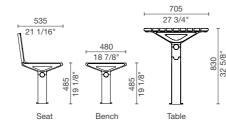
Select one per category to specify your product.

1. Select product

Standard height



• Wheelchair access height



2. Select length

- 2-seater, 1200m
- 3-seater, 1800mm
- 3.5-seater, 2100mm
- 4-seater, 2400mm
- Build your own (see page 16)

3. Select arms

- None
- 2 end arms, in same finish as frame

For further tailoring, contact us to speak with a sales consultant.

International +61 2 8774 8888 Email info@streetfurniture.com

Australia 1800 027 799

Arms for every seat

4. Select legs and mounting

Legs may require basic assembly on-site.



Surface Fixed Subsurface Fixed Freestanding

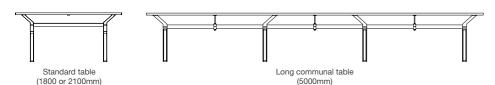


Surface Fixed Subsurface Fixed



Plinth Fixed
(Only for seats and benches.

5. Select table style






6. Select batten colour

Aluminium anodised Aluminium powder coated (full colour chart at streetfurniture.com/colour-chart) Aluminium woodgrain Spotted Gum Aluminium woodgrain Bush Cherry Aluminium woodgrain Beach Oak Grey Aluminium woodgrain Wenge Aluminium woodgrain Curly Birch Eco-certified hardwood*

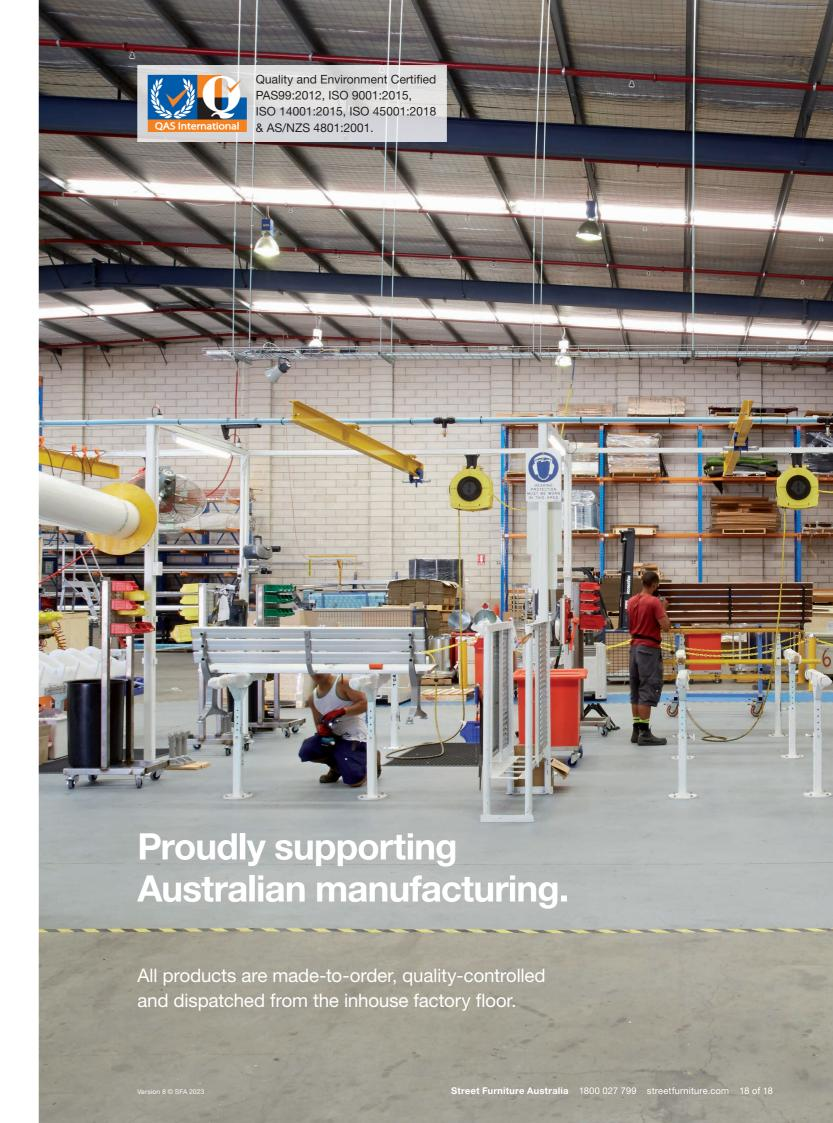
*Timber requires oiling every three months.

7. Select frame colour

For the full colour chart, go to streetfurniture.com/colour-chart



Colours shown are indicative only, variations may occur in printing.





















streetchat

Get news, trends and tips on furnishing the public realm at streetfurniture.com/streetchat

Australia 1800 027 799 **International** +61 2 8774 8888





Australian Institute of Landscape Architects Supporting Corporate Partner

