frame bin enclosure

street furniture™ technical sheets

product name	mcode	page
<u>Frame Bin</u>	WBE-FS	2
Frame Bin Dual	WBE-FD	4



frame bin



An attractive enclosure for the common wheeled bin. Frame products are fabricated to order. Security key included.

Select one box per category to specify your product.

SIZE:

Wheeled bin not included.

☐ 120L

625W x 625D x 1200H mm 24 5/8" L x 24 5/8" W x 47 1/4" H

□ 240L

740W x 810D x 1340H mm 29 1/8" L x 31 7/8" W x 52 3/4" H

ROOF:

☐ Curved

☐ Angled

FRAME:

☐ Aluminium

☐ Powder Coated See Colour Chart

☐ Stainless 304

☐ No.4 Finish (Brushed)

☐ Powder Coated See Colour Chart

☐ Stainless 316

☐ No.4 Finish (Brushed)

☐ Powder Coated See Colour Chart

SPLASH TRAY:

 $\hfill \square$ Match Frame Colour

☐ Powder Coated See Colour Chart

OPENING INSERT:

See Colour Chart

 $\hfill\square$ None (Standard)

☐ Circle

☐ Slot

 $\hfill\square$ Multipurpose

LOCK:

 \square Slam Lock with Triangular Key (Standard)

 \square Slam Lock with Square Key

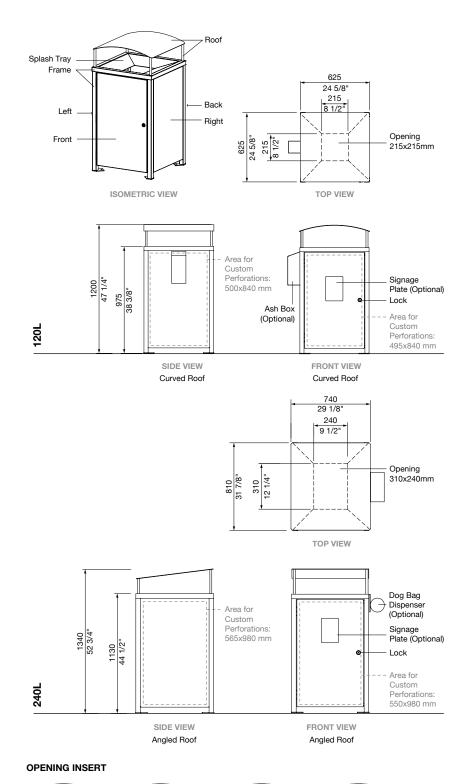
☐ Keyless Slam Lock

OPTIONAL EXTRAS:

Additional cost applies.

☐ Ash Box

☐ Dog Bag Dispenser





None

Circle

Multipurpose

frame bin

BODY:

Select for all four sides, or two sides (front/back and left/right) separately.

- ☐ Panelled Powder Coated See Colour Chart
 - □ Solid
 - ☐ Slots
 - ☐ Custom Perforations
- ☐ Panelled No. 4 Finish (Brushed)
 - ☐ Solid
 - ☐ Slots
 - ☐ Custom Perforations
- □ Battened
 - ☐ Aluminium Woodgrain <u>See Colour Chart</u>
 - ☐ Aluminium Powder Coated See Colour Chart
 - ☐ Single Colour
 - ☐ Multicolour
 - ☐ Aluminium Anodised ☐ Eco-certified Hardwood Oiled*

*Sourced from certified managed forests (PEFC or FSC). Hardwood needs re-oiling every 3 months.

For a wood look with low maintenance, choose Aluminium Woodgrain (also known as Wood

Without Worry).

SIGNAGE:

- ☐ No Sign
- ☐ Etched Directly (Panelled Body Only)
 - □ Landfill
 - ☐ Garbage
 - ☐ Recycle
 - ☐ Organics
- ☐ Fixed Aluminium Plate (150x215mm)
 - □ Landfill
 - ☐ Garbage
 - ☐ Recycle
- □ Organics ☐ Tailored, Specify _

MOUNTING:

- ☐ Surface Fixed
- ☐ Surface Fixed with Adjustable Feet
- ☐ Freestanding
- ☐ Freestanding with Adjustable Feet

Some options incur additional fees and lead time.

Need more information?

For a brochure, image gallery, CAD downloads, installation and maintenance guides, go to: streetfurniture.com/au/product/frame-bin/

Quick links:

streetfurniture.com/au/colour-chart/ streetfurniture.com/au/warranty/

BODY







Angled Roof Panelled, Slots



Curved Roof Battened

Fixed Aluminium Plate



Curved Roof Panelled and Battened

SIGNAGE

Etched Directly

Panelled, Solid











Textura Monument



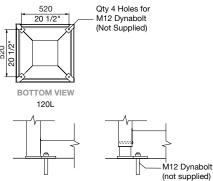




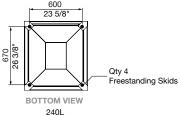


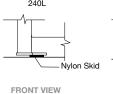


MOUNTING



FRONT VIEW FRONT VIEW Surface Fixed Surface Fixed with Adjustable Feet





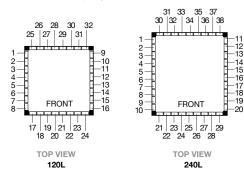
Freestanding



FRONT VIEW Freestanding with Adjustable Feet

BATTEN MAP

Refer to numbers to specify multicolour battens.





frame bin dual



An attractive enclosure for the common wheeled bin. Frame products are fabricated to order. Security key included.

Select one box per category to specify your product.

SIZE:

Wheeled bin not included.

☐ 120L

625W x 1210D x 1200H mm 24 5/8" L x 47 5/8" W x 47 1/4" H

□ 240L

740W x 1420D x 1340H mm 29 1/8" L x 55 7/8" W x 52 3/4" H

ROOF:

☐ Curved

☐ Angled

FRAME:

 \square Aluminium

□ Powder Coated See Colour Chart

☐ Stainless 304

☐ No.4 Finish (Brushed)

☐ Powder Coated See Colour Chart

☐ Stainless 316

☐ No.4 Finish (Brushed)

☐ Powder Coated See Colour Chart

SPLASH TRAY:

 $\hfill \square$ Match Frame Colour

☐ Powder Coated See Colour Chart

OPENING INSERT:

See Colour Chart

☐ None (Standard)

☐ Circle

☐ Slot

☐ Multipurpose

LOCK:

 \square Slam Lock with Triangular Key (Standard)

 \square Slam Lock with Square Key

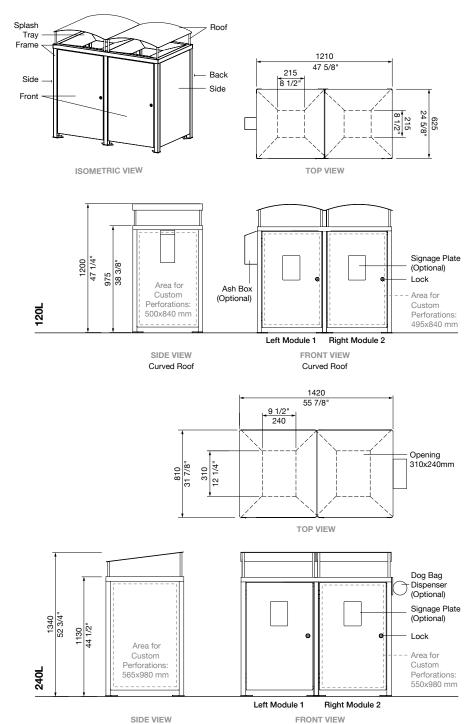
☐ Keyless Slam Lock

OPTIONAL EXTRAS:

Additional cost applies.

☐ Ash Box

☐ Dog Bag Dispenser









Angled Roof





Angled Roof



frame bin dual





BODY:

Select for all four sides, or two sides (front/back and left/right) separately.

- ☐ Panelled Powder Coated See Colour Chart
 - □ Solid
 - ☐ Slots
 - ☐ Custom Perforations
- ☐ Panelled No. 4 Finish (Brushed)
 - ☐ Solid
 - ☐ Slots
 - ☐ Custom Perforations
- □ Battened
 - ☐ Aluminium Woodgrain <u>See Colour Chart</u>
 - ☐ Aluminium Powder Coated See Colour Chart
 - ☐ Single Colour
 - ☐ Multicolour
 - ☐ Aluminium Anodised
 - ☐ Eco-certified Hardwood Oiled*

*Sourced from certified managed forests (PEFC or FSC). Hardwood needs re-oiling every 3 months. For a wood look with low maintenance, choose Aluminium Woodgrain (also known as Wood Without Worry).

SIGNAGE:

- ☐ No Sign
- ☐ Etched Directly (Panelled Body Only)
 - □ Landfill
 - ☐ Garbage
 - ☐ Recycle
- ☐ Organics
- ☐ Fixed Aluminium Plate (150x215mm)
 - □ Landfill
 - ☐ Garbage ☐ Recycle
- □ Organics
- ☐ Tailored, Specify _

MOUNTING:

- ☐ Surface Fixed
- ☐ Surface Fixed with Adjustable Feet
- ☐ Freestanding
- ☐ Freestanding with Adjustable Feet

Some options incur additional fees and lead time.

Need more information?

For a brochure, image gallery, CAD downloads, installation and maintenance guides, go to: streetfurniture.com/au/product/frame-bin/

Quick links:

streetfurniture.com/au/colour-chart/ streetfurniture.com/au/warranty/

BODY









Panelled, Solid Panelled, Slots

Battened

Fixed Aluminium Plate

Curved Roof Panelled and Battened

SIGNAGE

Etched Directly





















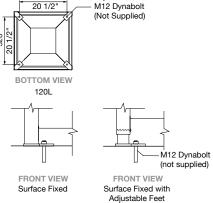
Lobster Red

Mustard

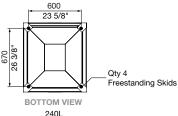
Green

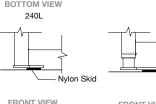
MOUNTING

20 1/2



Qty 4 Holes for





Freestanding

FRONT VIEW Freestanding with Adjustable Feet

BATTEN MAP

Refer to numbers to specify multicolour battens.

